

## Guidance

- 1. Read each question carefully before you begin answering it.
- 2. Don't spend too long on one question.
- 3. Attempt every question.
- 4. Check your answers seem right.
- 5. Always show your workings

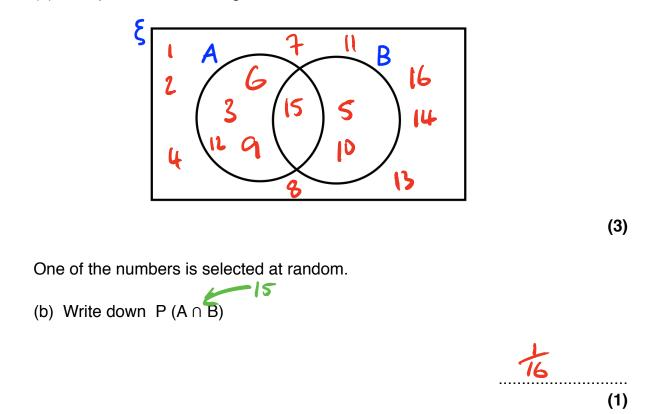
Revision for this topic

www.corbettmaths.com/contents

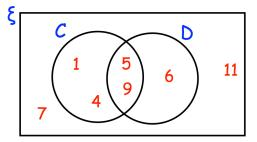
Video 380



- 1.  $\xi = \{1, 2, 3, 4, 5, 6, 7, 8, 9, 10, 11, 12, 13, 14, 15, 16\}$ 
  - A = multiples of 3 B = multiples of 5
  - (a) Complete the Venn diagram



2. Here is a Venn diagram

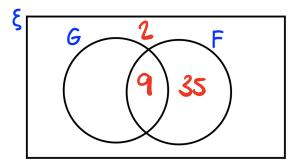


Write down the numbers that are in set

 3. There are 80 students in year 11.

9 students study French and German.35 students only study French2 students do not study French or German.

(a) Complete the Venn diagram

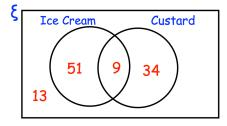


(b) Work out how many students study only German.

35+9+2=46

80-46=34

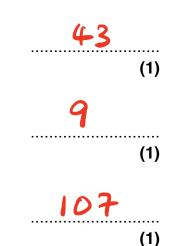
4. At a wedding, the guests may have ice cream or custard with their dessert. The Venn diagram shows information about the choices the guests made.



(a) How many guests had custard?



- (b) How many guests had ice cream and custard?
- (c) How many guests went to the wedding? 13+51+9+34 = 107

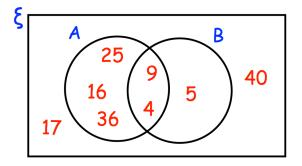


(2)

(1)

34

5. Here is a Venn diagram.



Write down the numbers that are in set

(a) A ∩ B

	4,9
	(1)
(b) A ∪ B	
	4,5,9,16,25,36
	(1)

(c) A'

5,1	7,40	
		(1)

One of the numbers in the diagram is chosen at random.

(d) Find the probability that the number is in set  $\mathsf{B}'$ 

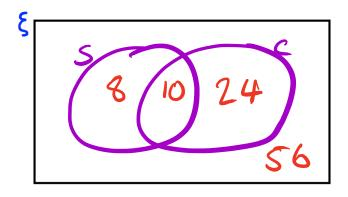


6. A gym runs two fitness classes, spinning and circuits.

On Saturday 100 people visited the gym. 18 people attended the spinning class. 10 people attended both classes.

56 people did not attend either class.

(a) Represent this information on a Venn diagram



(3)

A person who attended the gym is selected at random.

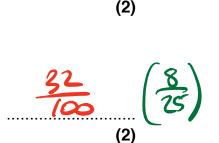
Find the probability that this person

(b) attended only circuits

56+8+10=74 100-74=24

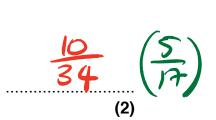
(c) attended exactly one class

8+24=32

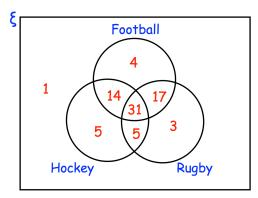


(d) attended spinning, given that they attended circuits

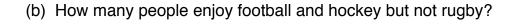


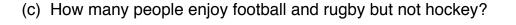


7. Jennifer asked 80 people which sports they enjoy from Football, Hockey and Rugby.



(a) How many people enjoy all three sports?







31

14

(1)

(2)

(d) Work out which sport is enjoyed by the most number of people.

Football : 4+14+31+17=66 Rugley : 5+31+17+3 = 56 Hockey : 5+5+14+31 = 55 Football

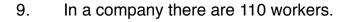
(3)

8. In a class of 24 students

12 students play the piano 13 students play neither instrument. (a) Represent this information on a Venn diagram  $t^{4} = 20$   $t^{24} - 4 = 20$   $t^{2+13} = 25$   $t^{5} - 20 = 5$   $t^{2-5} = 7$   $t^{2-5} = 8$ 

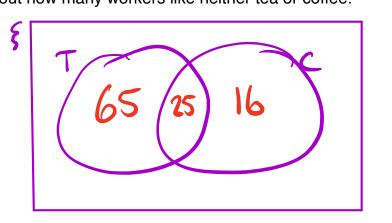
A student is selected at random.

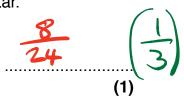
(b) Work out the probability that the student only plays the guitar.



- 90 workers like tea.
- 41 workers like coffee.
- 25 workers like both tea and coffee.

Work out how many workers like neither tea or coffee.





65+25+16=106

110-106=4

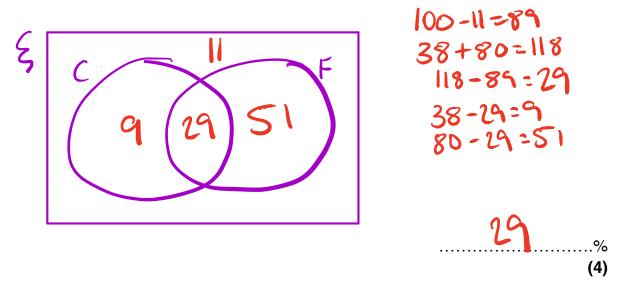


(3)

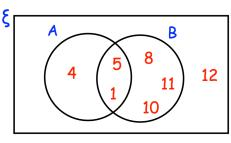
10. A group of friends have been surveyed.

38% have been to Canada.80% have been to France.11% have been to neither Canada or France.

Find the percentage of the group that have been to Canada and France.

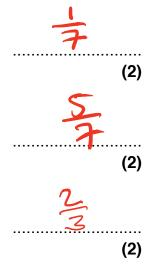


11. Here is a Venn diagram.



A number is chosen at random.

- (a) Write down  $P(A \cap B')$
- (b) Write down  $P(A' \cup B')$



(c) Write down P(B | A)

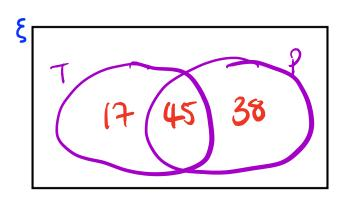


© Corbettmaths 2016

12. A PE test has two sections, theory and practical.

Everyone in a class who took the PE test passed at least one section. 62% passes the theory section and 83% passed the practical section.

(a) Represent this information on a Venn diagram



62+83=145 145-100=45 62-45=17 83-45=38

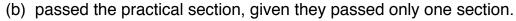
(3)

(2)

A student is selected at random.

Work out the probability that this person

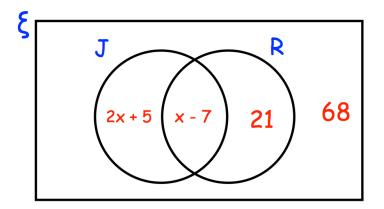
(a) passed the theory section, given they passed the practical section.







- 13. The Venn diagram shows information about the cars in a car park.
  - $\xi = 150$  cars in the car park
  - R = red cars
  - J = cars manufactured in Japan



A car is chosen at random. Work out the probability that it is red.

$$[2x+s] + [x-7] + 21+68 = 150$$
  

$$3x + 87 = 150$$
  

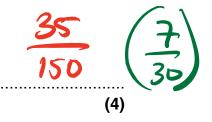
$$3x = 63$$
  

$$x = 21$$
  

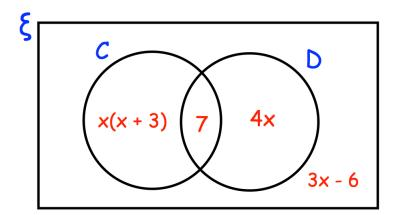
$$P(x) = \frac{[x-7] + 21}{150}$$
  

$$P(x) = \frac{[21-7] + 21}{150}$$
  

$$P(x) = \frac{355}{150}$$



- 14. The Venn diagram shows information about the pets owned by 40 students
  - $\xi = 40$  students
  - C = students who own a cat
  - D = students who own a dog



A student is chosen at random.

They own a cat.

Work out the probability that they own a dog.

x(x+3)+7+4x+32x+3x+7+4x+3x-6 = 40  $\chi^2 + 10\chi - 39 = 0$ x+13)(x-3)=0 X=3 (5)